

Samsung Electronics

FCU (Fan Coil Unit)



[Product]

Key POD

Line - up

360 Cassette

- Stylish Design
- Perfect Even cooling
- Cold-draft Free
- Fast Cooling



4 Way Cassette

- Stylish Design
- Comfort Wind
- Easy Installation



1Way Cassette

- Stylish Design
- Compact Weight
- Slim Design



360				•	•	•	•
4Way				•	•	•	•
1Way	•	•	•				
Capacity	2.6	3.0	4.2	6.0	7.2	9.0	10
							_[kW]

360 Cassette

Stylish Design

With a circular design aesthetic that perfectly fits the interior and its surroundings, the '360 Cassette' winner of the iF Award(international Forum Design Award)2016, is visually stunning.











360 Cassette

Cold-draft Free

Booster fan guides to form complete horizontal flow, generating layer of chilled air. Heat transfer through natural convection from this layer minimizes air speed, freeing users from fear of cold-drafts



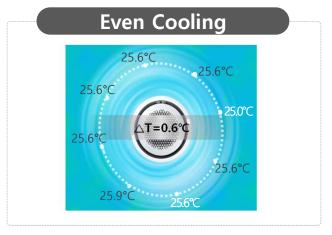
360 Cassette

Perfect Even Cooling

Even Cooling With Omnidirectional Flow Discharge.









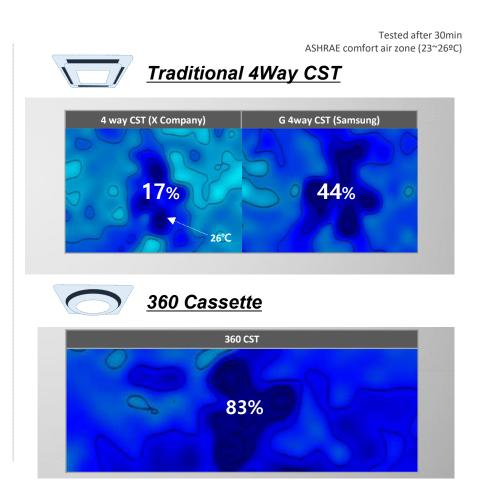
360 Cassette

Fast Cooling

No Loss of air flow - Air-Blade



Bladeless outlet provides 100% of air volume without any loss



4Way Cassette

Stylish Design and Simple Display

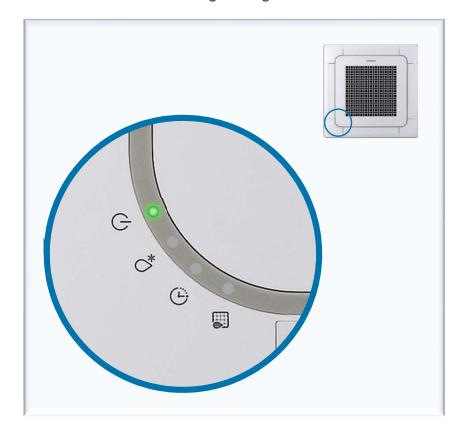
1 Stylish and Aesthetic Panel

- Choose the panel according to your interior design.



2 Simple Display

- Round corners and green light



4Way Cassette

Neat and Clean Design

- The blade seals up completely to prevent dirt infiltration
- By not exposing the inside, the unit looks cleaner and neater



4way Cassette S



4Way Cassette

Comfort Wind

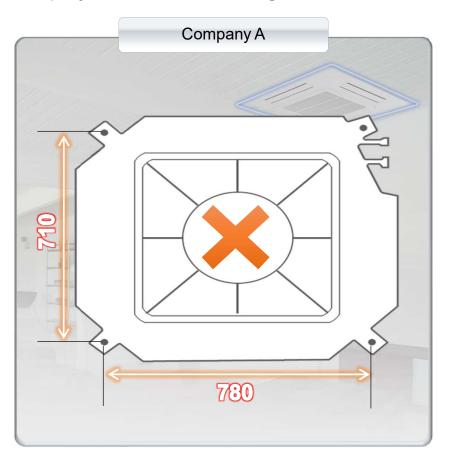


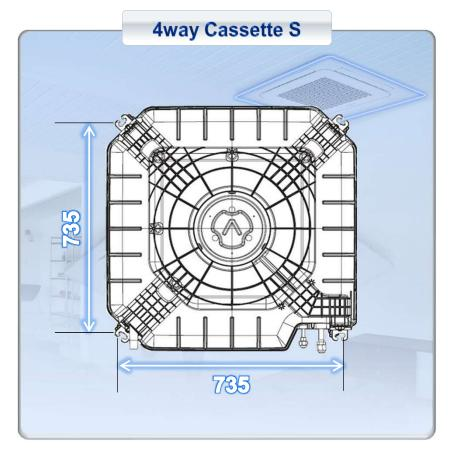


4Way Cassette

Easy Installation in 4 Different Ways

- Freely install anywhere without worrying about direction.
- Samsung: Can be installed at 90° or 360°
- Company A: The width and height are different so it's not possible to install any place





4Way Cassette

Easy Maintenance

- Easy Air Flow Blade Cleaning




 $\begin{array}{c} \textbf{11} \\ \textbf{This Document can not be used without Samsung's authorization} \end{array}$

4Way Cassette

Motion Detect Sensor (Optional)

- The air conditioner automatically turns off when the sensor indicates there are no people around.
- → As a result, it helps save energy and money





1Way 카세트

Stylish Design

Stylish design adds aesthetic value to any interior.

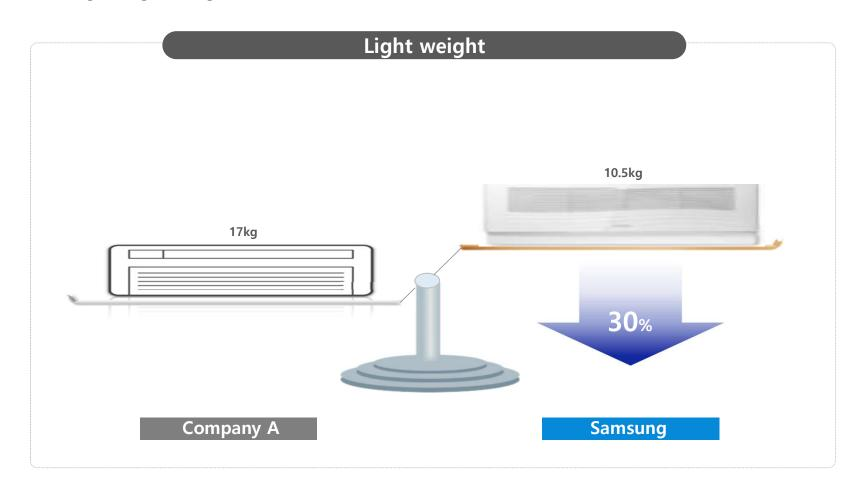




1Way Cassette

Compact Weight

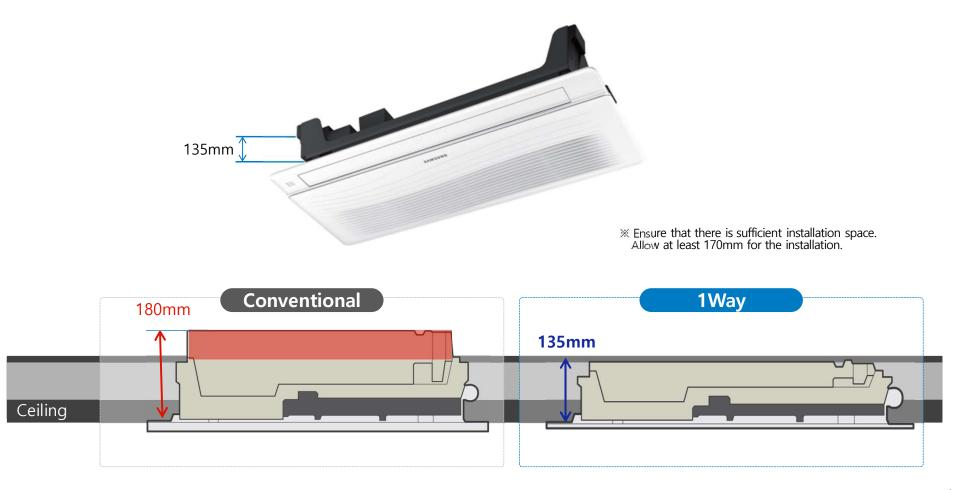
- Samsung has achieved the lightest units in the market.
- Its slim lightweight design makes installation and maintenance a breeze.



1Way Cassette

Slim Design

Only 135mm thick, the Slim 1Way cassette air conditioner can be installed practically anywhere



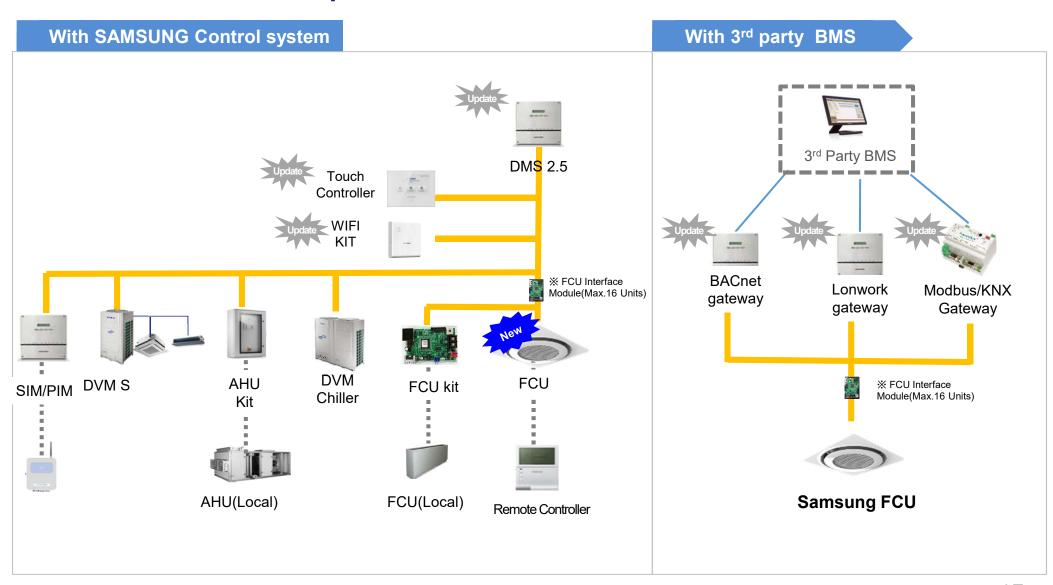
FCU Line up

(용량 : kW)

Line-up	Image	2.6	3.0	4.2	6.0	7.2	9.0	10
360 Cassette					•	•	•	•
4Way Cassette					•	•	•	•
1Way Cassette		•	•	•				



Control Solution Map



 $\begin{array}{c} \textbf{17} \\ \textbf{This Document can not be used without Samsung's authorization} \end{array}$

SAMSUNG



This Training Manual is a property of Samsung Electronics Co.,Ltd.

Any unauthorized use of Manual can be punished under applicable International and/or domestic law.

